



## Honey

#### THREE BEDROOM WTSD-13

Elevation A - 1,855 sq. ft. Elevation B - 1,865 sq. ft.

Elevation B - 1,865 sq. ft.

Elevation C - 1,855 sq. ft. Elevation D - 1,865 sq. ft.

ALL ELEVATIONS INCLUDE 370 SQ. FT. OF FINISHED BASEMENT





Elevation C - 1,855 sq. ft.

EAT GI

### 回 GREAT GULF

Elevation A - 1,855 sq. ft.

Semis

All dimensions and floor plans are approximate. Sizes and specifications are subject to change without notice. Actual useable space may vary from the stated floor area. \*All illustrations are artist's concept. Landscaping, hardscaping and exterior lighting are not included in the purchase price. Some items shown may be upgrades. E. & O.E. May 2024.

### Honey

#### THREE BEDROOM

Elevation A - 1,855 sq. ft. Elevation B - 1,865 sq. ft. Elevation C - 1,855 sq. ft. Elevation D - 1,865 sq. ft.

ALL ELEVATIONS INCLUDE 370 SQ. FT. OF FINISHED BASEMENT

WTSD-13

## Semis

All dimensions and floor plans are approximate. Sizes and specifications are subject to change without notice. Actual useable space may vary from the stated floor area.

All illustrations are artist's concept. Landscaping, hardscaping and exterior lighting are not included in the purchase price. Some items shown may be upgrades. E. & O.E. May 2024.

# fullhouse

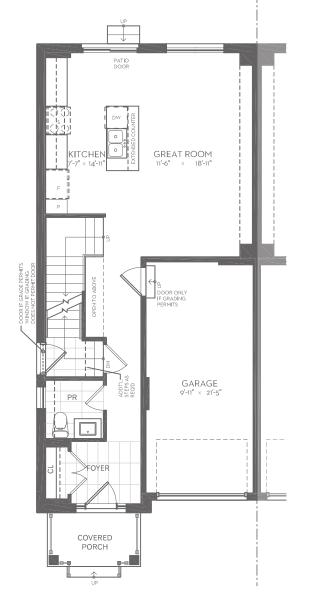
As part of Great Gulf's commitment to always deliver greater value, we bring you our new, exclusive and unprecedented collection of homes.

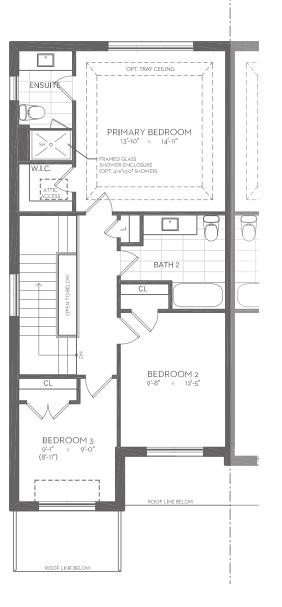
#### YOUR FULL HOUSE INCLUDES:

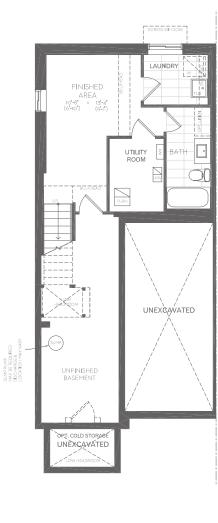
Finished basement with:

- Expansive recreation room
- Additional full bathroom
- Larger basement windows
- Full underslab insulation

\*As grading permits. E. & O.E.







Basement - Elevation A

Ground Floor - Elevation A

Second Floor - Elevation A

