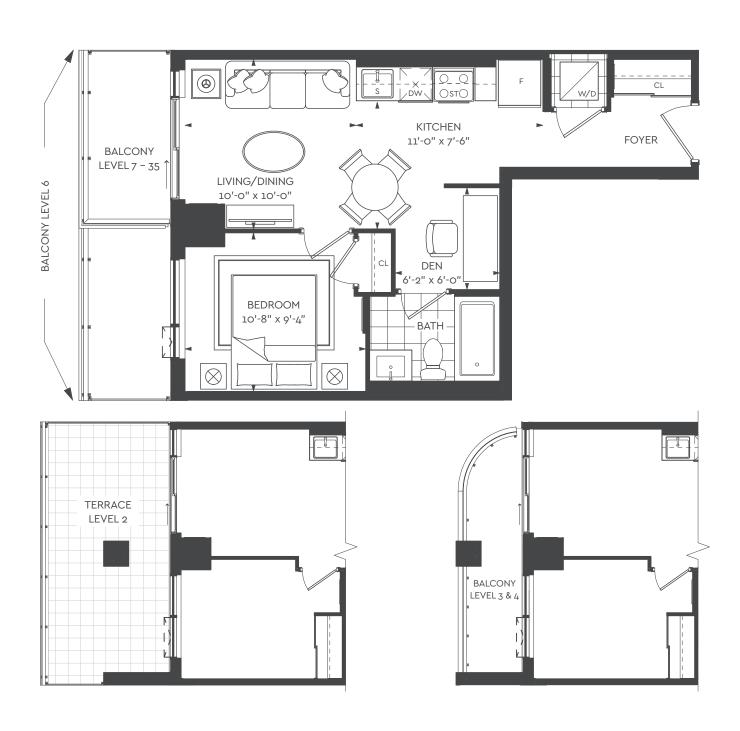
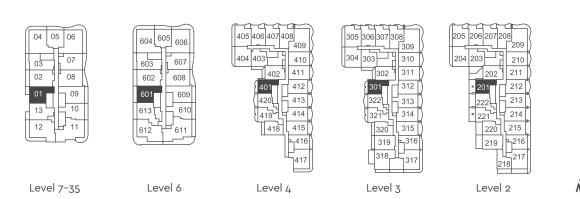
## 1CC+D

UNIT TYPE: 1 BEDROOM + DEN

SUITE AREA: 517 sq.ft.
OUTDOOR AREA: 49-193 sq.ft.
TOTAL AREA: 566-710 sq.ft.









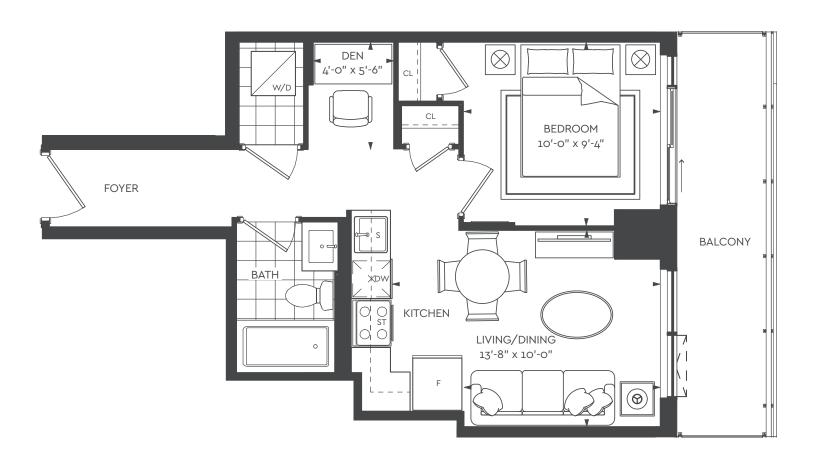
Without limiting the generality of the terms and conditions of the agreement of purchase and sale, Purchasers are advised that all prices, figures, sizes, plans, specifications and information, including without limitation the size, location, design and layout of windows, doors, walls, fixtures, closets, structures, appliances (if any), and the balcony are subject to change without notice to the Purchaser in order to comply with site conditions, municipal or governmental, structural, or architectural requirements, or for any reason at the sole, unfettered and absolute discretion of the Vendor. Units on lower floors may have less floor space ack ulter structural members, mechanical rooms, etc. while units on higher floors may have worse floorspace. Bulkheads may not be shown on this plan and may be located in areas of the Unit as required for venting and mechanical systems. All areas and stated dimensions are approximate. Actual usable floor space, living area and square footage may vary from stated floor area. All illustrations are artist's concept only. Furniture is depicted for illustration purposes only & are not included. The unit shown may be the reverse of the unit purchased. The exact location of any balcony (if applicable) in relation to the unit layout may differ from that shown. The locations of the building and units shown are approximate only and are subject to change without notice to the Purchaser. E. & O.E. OCTOBER 2022

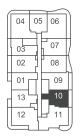
## 1DD+D

UNIT TYPE: 1 BEDROOM + DEN

SUITE AREA: 516 sq.ft.
OUTDOOR AREA: 94 sq.ft.
TOTAL AREA: 610 sq.ft.









Level 7-35

Level 6





## 1FF+D

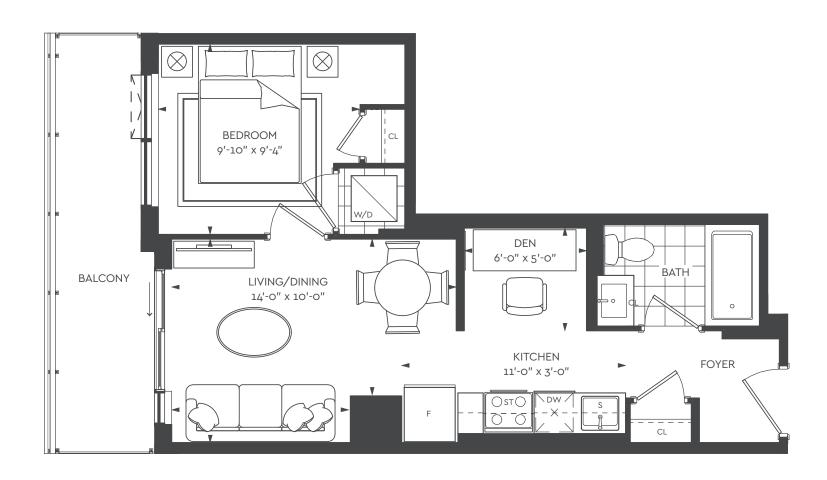
UNIT TYPE: 1 BEDROOM + DEN

SUITE AREA: 502 sq.ft.

OUTDOOR AREA: 94 sq.ft.

TOTAL AREA: 596 sq.ft.









Level 7-35

Level 6



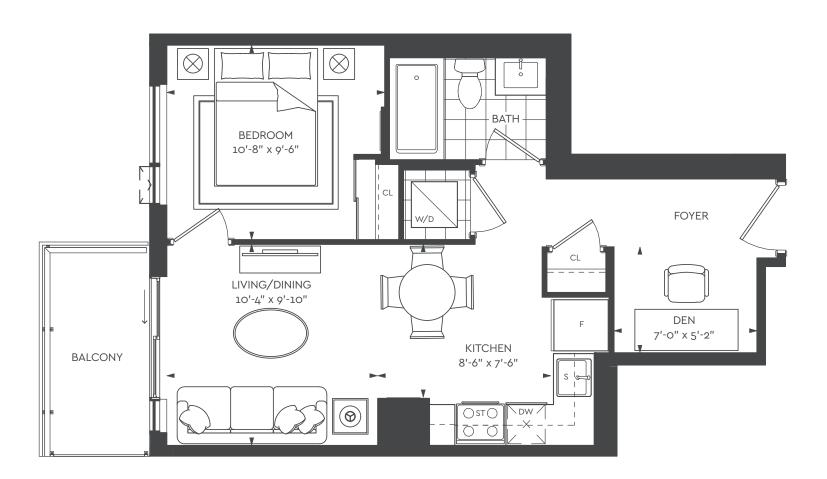


## 1HH+D

UNIT TYPE: 1 BEDROOM + DEN

SUITE AREA: 546 sq.ft.
OUTDOOR AREA: 49 sq.ft.
TOTAL AREA: 595 sq.ft.







Level 7-35



