

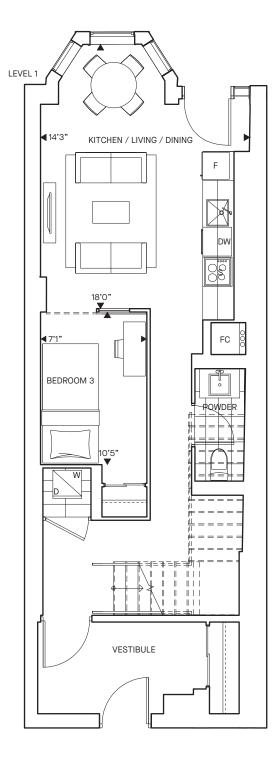


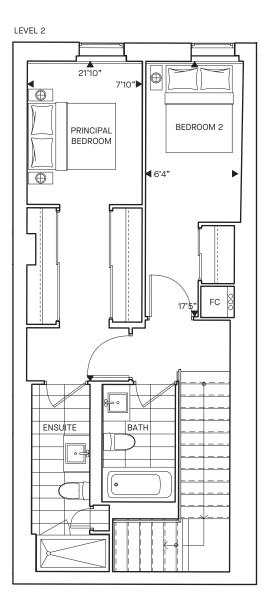
 Linen

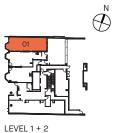
 3 Bed + 2.5 Bath

 Interior SF
 1306

 Total SF
 1306





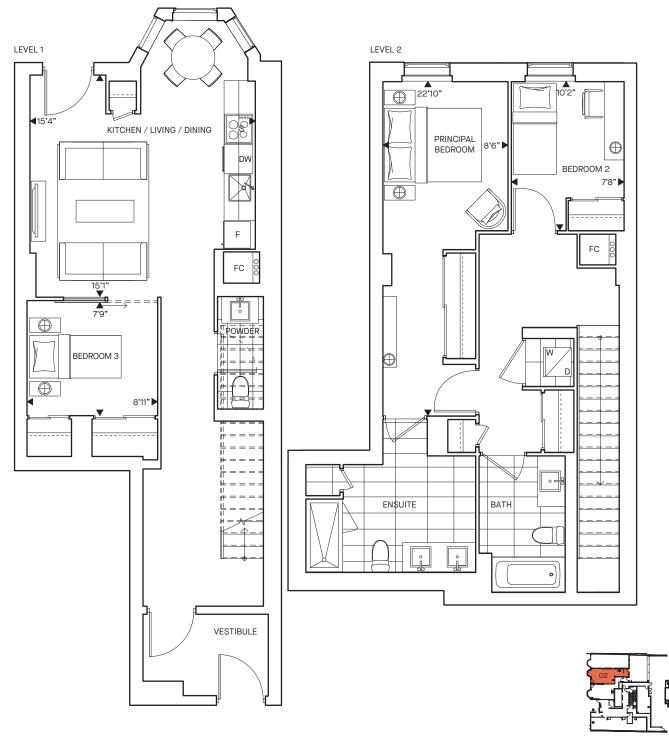








| Satin | |
|------------------|------|
| 3 Bed + 2.5 Bath | |
| Interior SF | 1362 |
| Total SF | 1362 |
| | |





^N ⊕









| Dumusik | |
|------------------|------|
| 2 Bed + 2.5 Bath | |
| Interior SF | 1147 |
| Total SF | 1147 |
| | |

PRINCIPAL

BEDROOM

FC

000

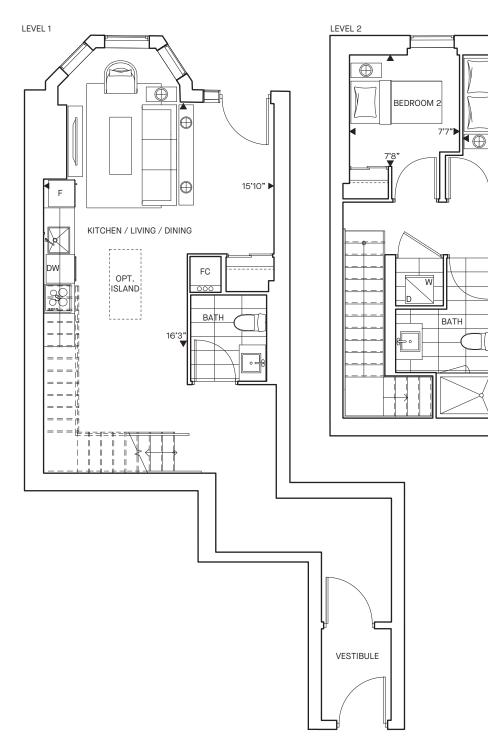
16'5"

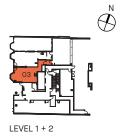
EN\$UITE

Y

0

8'3"





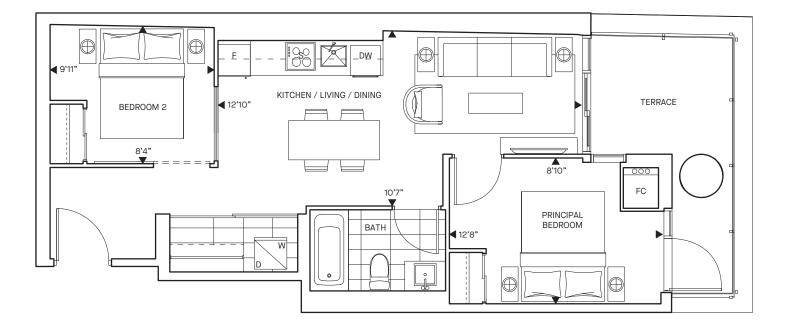






Brocade

| 2 Bed + 1 Bath | |
|----------------|-----|
| Interior SF | 616 |
| Exterior SF | 99 |
| Total SF | 715 |





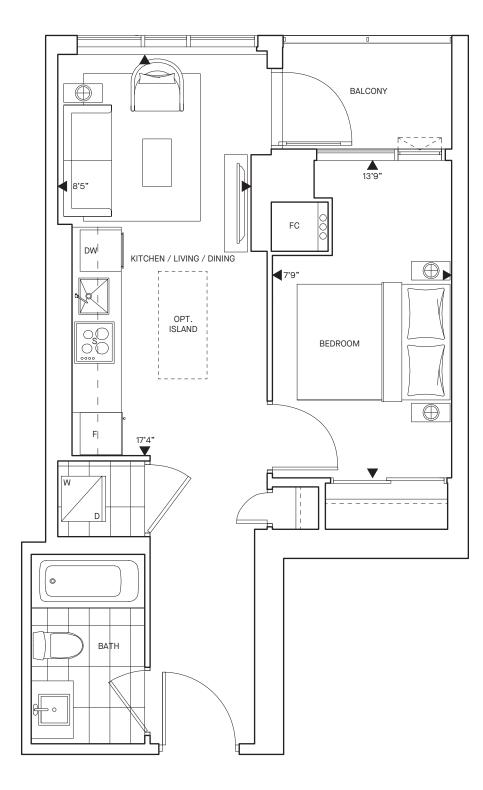






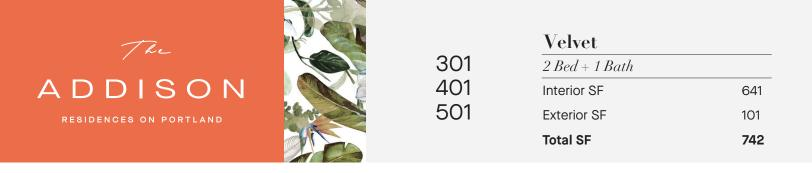
Sill

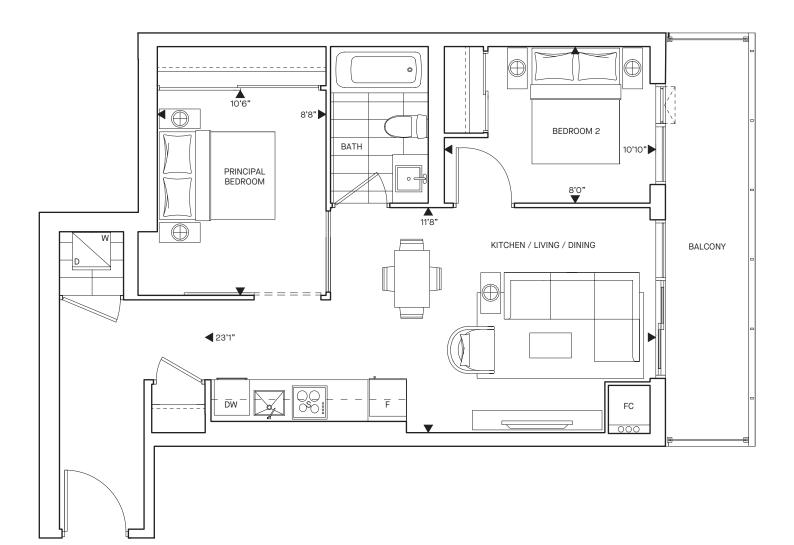
| SIIK | |
|----------------|-----|
| 1 Bed + 1 Bath | |
| Interior SF | 465 |
| Exterior SF | 36 |
| Total SF | 501 |
| | |













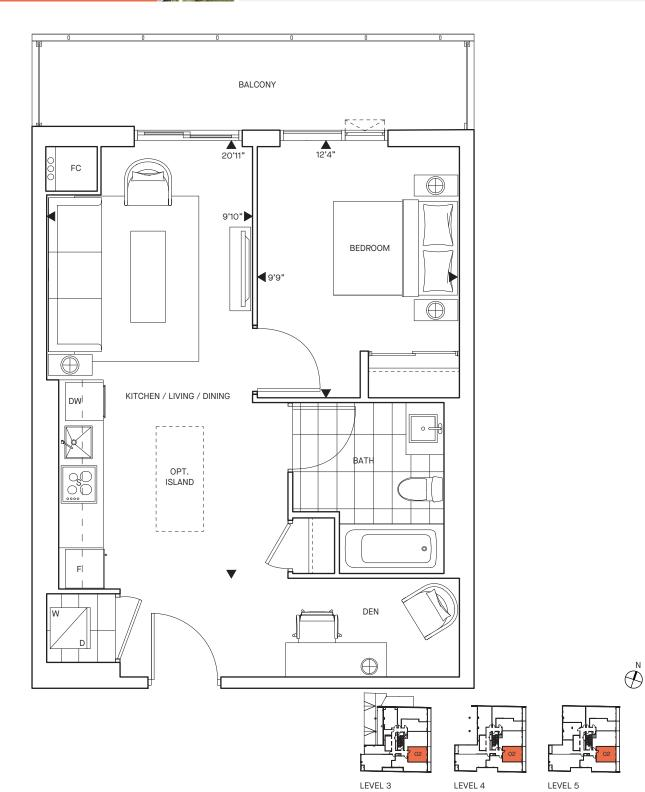








| Denim | |
|----------------------|-----|
| 1 Bed + Den + 1 Bath | |
| Interior SF | 543 |
| Exterior SF | 100 |
| Total SF | 643 |

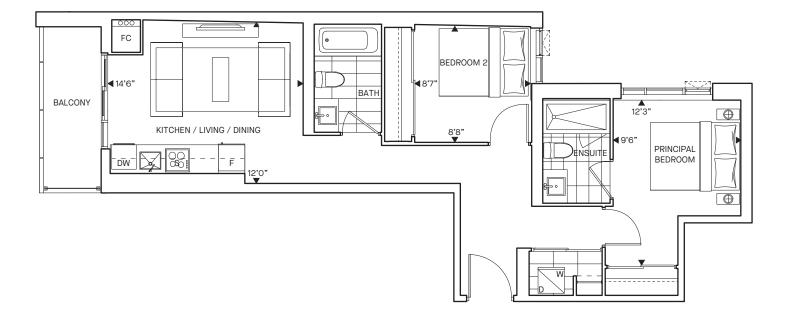








Tartan 2 Bed + 2 Bath Interior SF 722 Exterior SF 61 Total SF 783





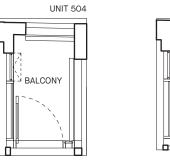


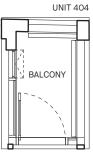


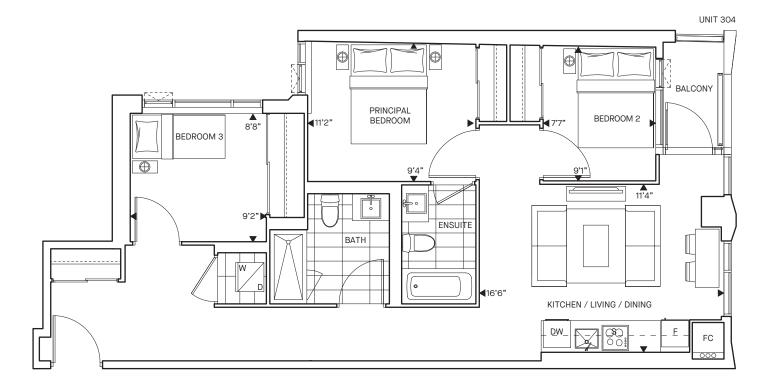


404 504 Houndstooth

| 3 Bed + 2 Bath | |
|----------------|-----|
| Interior SF | 899 |
| Exterior SF | 29 |
| Total SF | 928 |















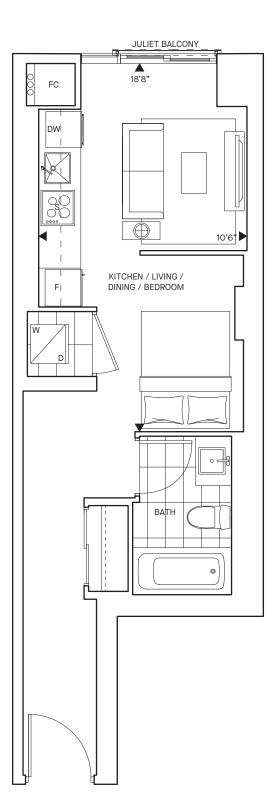
Chevron

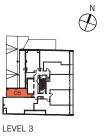
305

 Studio + 1 Bath

 Interior SF
 392

 Total SF
 392



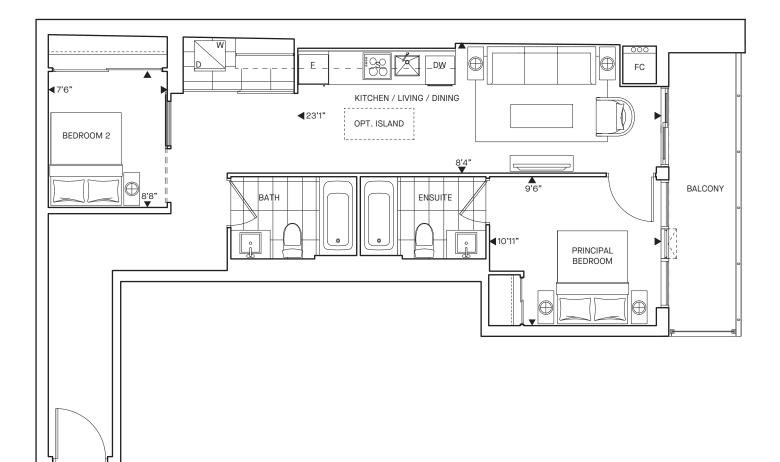








| Plaid | |
|----------------|-----|
| 2 Bed + 2 Bath | |
| Interior SF | 774 |
| Exterior SF | 87 |
| Total SF | 861 |



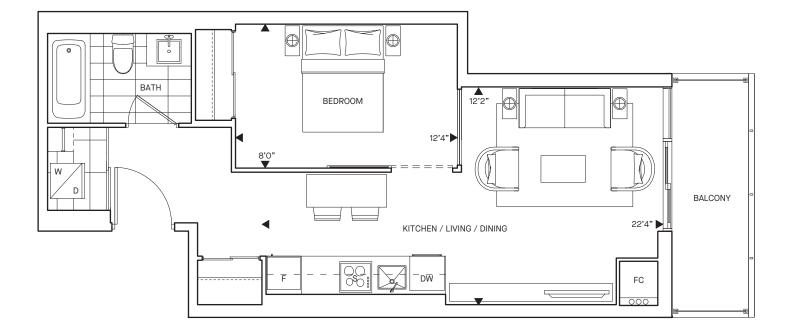


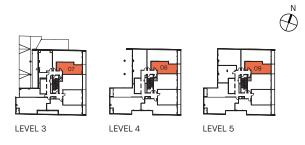






| 497 |
|-----|
| 63 |
| 560 |
| |







Exterior, windows, colours, grading, landscaping, garage and entrance doors may vary from the renderings. Furniture is displayed for illustration purposes only and does not necessarily reflect the electrical plan for the unit. Units are sold unfurnished. Materials, sizes and specifications are subject to change without notice. Orientation of suite may be reversed and purchaser agrees to accept same. Exterior colours, grading, landscaping, garage and entrance doors may vary from the renderings. All Schedule Ys attached to the legal agreement of purchase and sale supersede artist's renderings. The dimensions shown on this plan are approximate only. Actual useable floor space within the unit may vary from any stated floor areas or dimensions on this plan. For more information on the method used for calculating the floor area of any unit, reference should be made to Builder Bulletin No. 22 published by Tarion. E. & O.E. August 2022.

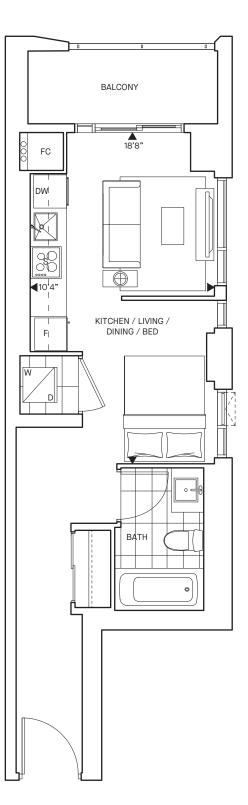
ADI

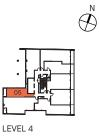




Honeycomb

| Studio + 1 Bath | |
|-----------------|-----|
| Interior SF | 411 |
| Exterior SF | 47 |
| Total SF | 458 |



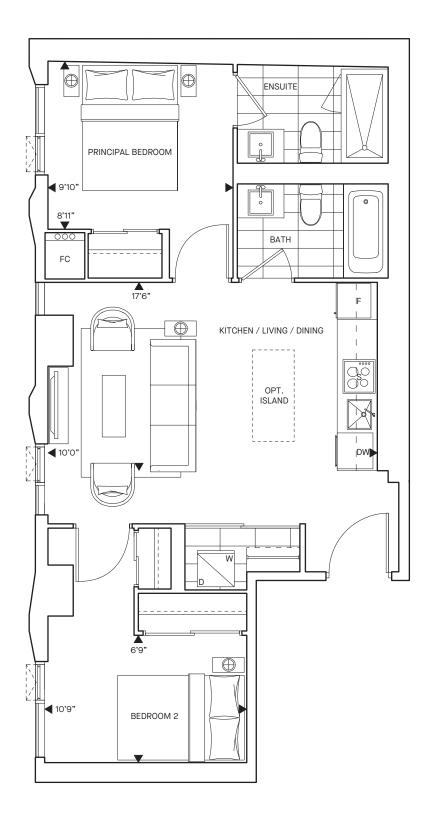


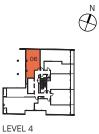






| Ikat | |
|----------------|-----|
| 2 Bed + 2 Bath | |
| Interior SF | 728 |
| Total SF | 728 |







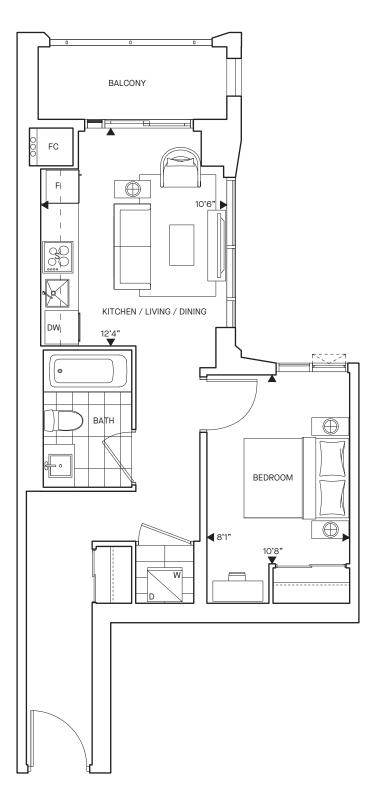




Gingham

505

| 1 Bed + 1 Bath | |
|----------------|-----|
| Interior SF | 489 |
| Exterior SF | 47 |
| Total SF | 536 |



M



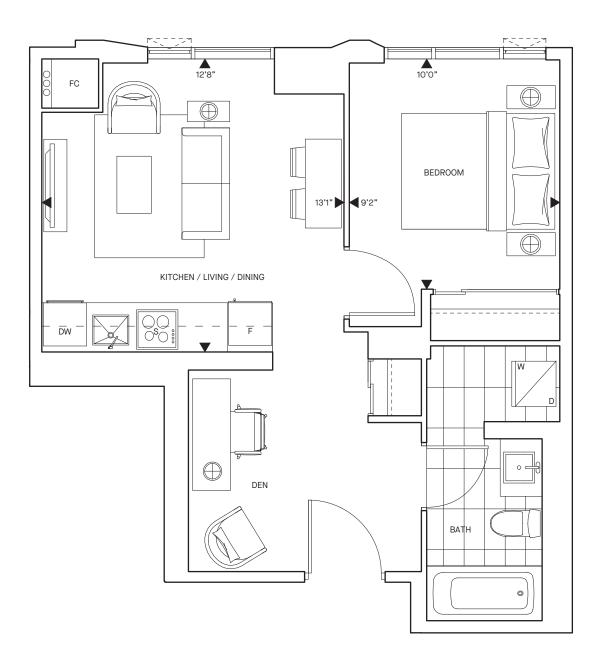






Herringbone

| 1 Bed + Den + 1 Bath | |
|----------------------|-----|
| Interior SF | 505 |
| Total SF | 505 |



 $\overset{^{N}}{\textcircled{}}$





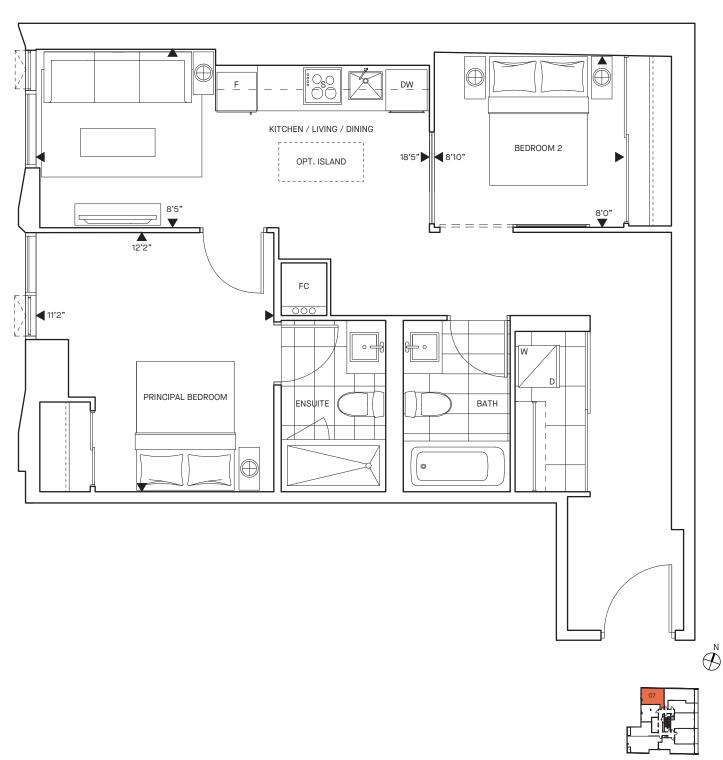


Jacquard

 2 Bed + 2 Bath

 Interior SF
 727

 Total SF
 727





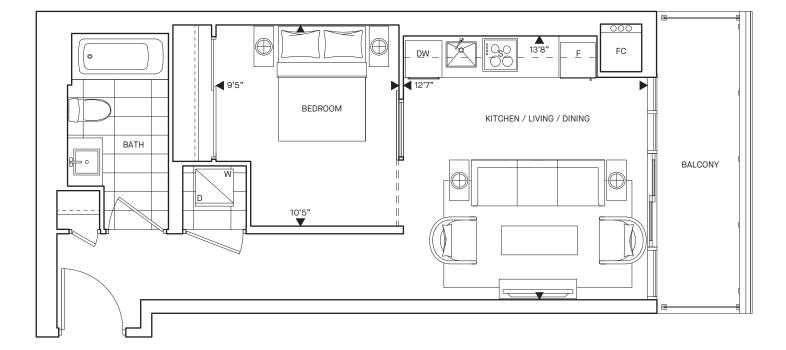






| 1 Bed + 1 Bath | |
|----------------|-----|
| Interior SF | 489 |
| Exterior SF | 74 |
| Total SF | 563 |
| | |

Medallion



LEVEL 6



Exterior, windows, colours, grading, landscaping, garage and entrance doors may vary from the renderings. Furniture is displayed for illustration purposes only and does not necessarily reflect the electrical plan for the unit. Units are sold unfurnished. Materials, sizes and specifications are subject to change without notice. Orientation of suite may be reversed and purchaser agrees to accept same. Exterior colours, grading, landscaping, garage and entrance doors may vary from the renderings. All Schedule Ys attached to the legal agreement of purchase and sale supersede artist's renderings. The dimensions shown on this plan are approximate only. Actual useable floor space within the unit may vary from any stated floor areas or dimensions on this plan. For more information on the method used for calculating the floor area of any unit, reference should be made to Builder Bulletin No. 22 published by Tarion. E. & O.E. August 2022.

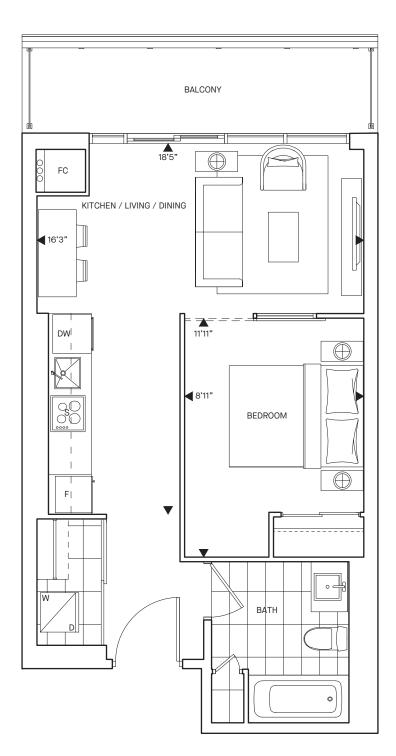
¶ ∮





602

| Ogee | |
|----------------|-----|
| 1 Bed + 1 Bath | |
| Interior SF | 478 |
| Exterior SF | 82 |
| Total SF | 560 |





¶ ∮

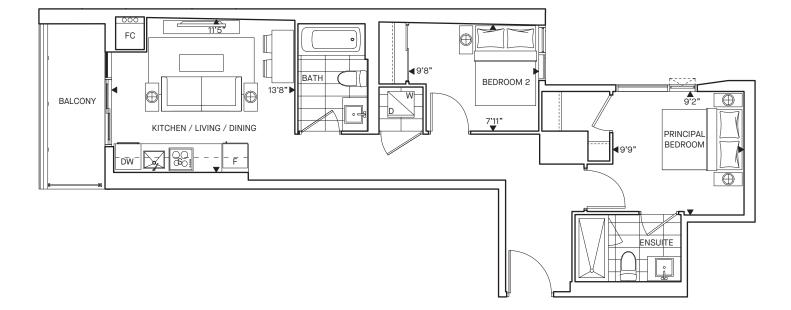






a. •

| Stripe | |
|----------------|-----|
| 2 Bed + 2 Bath | |
| Interior SF | 698 |
| Exterior SF | 62 |
| Total SF | 760 |
| | |



™ ^N

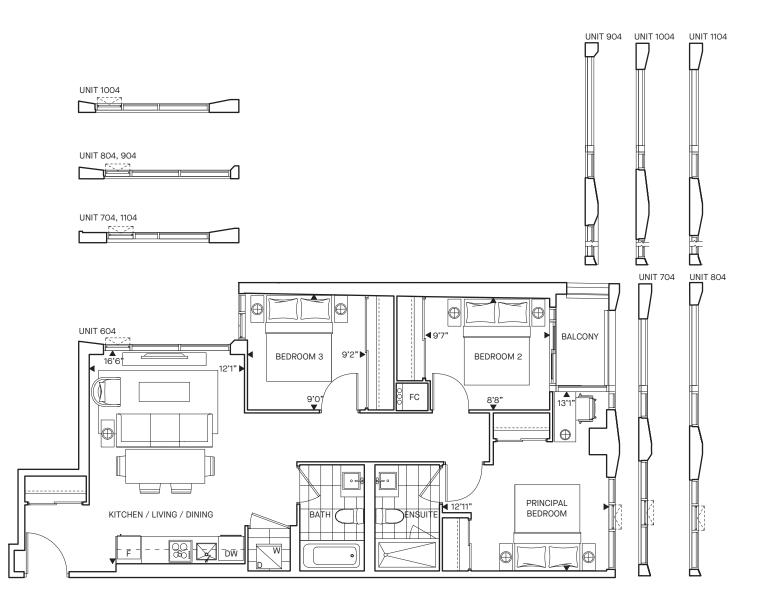


ADI





| | | Trellis |
|-----|---------|----------------|
| 604 | 904 | 3 Bed + 2 Bath |
| 704 | 04 1004 | Interior SF |
| 804 | 1104 | Exterior SF |
| | | Total SF |



^N ⊕

897 29 926









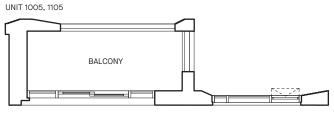
605 905 705 1005 805 1105

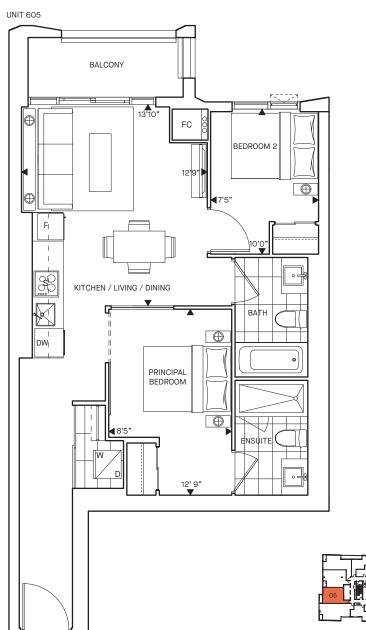
$\frac{\text{Jersey}}{2\text{ Red}+2\text{ Red}}$

| 2 Bed + 2 Bath | |
|----------------|-----|
| Interior SF | 645 |
| Exterior SF | 47 |
| Total SF | 692 |

UNIT 705, 805, 905









N



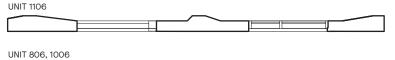




606 906 706 1006 806 1106

Rayon

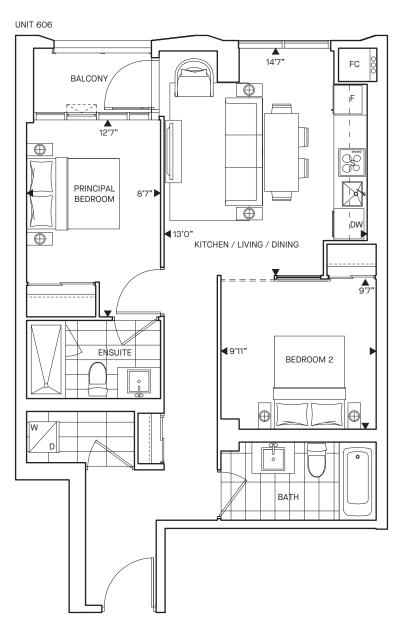
| itayon | |
|----------------|-----|
| 2 Bed + 2 Bath | |
| Interior SF | 707 |
| Exterior SF | 34 |
| Total SF | 741 |





UNIT 706, 906















Suzani

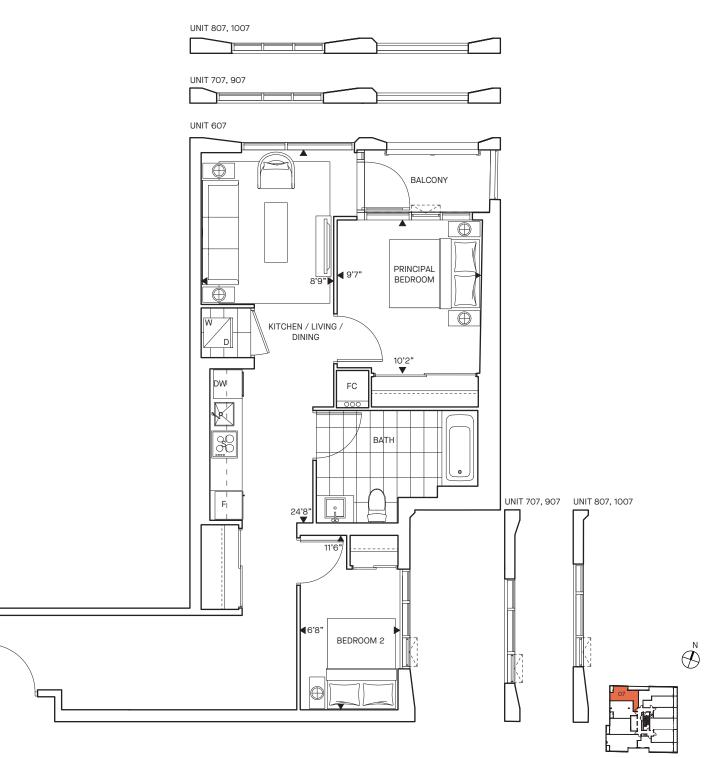
607 907

1007

707

807

| Ouzum | |
|----------------|-----|
| 2 Bed + 1 Bath | |
| Interior SF | 739 |
| Exterior SF | 34 |
| Total SF | 773 |







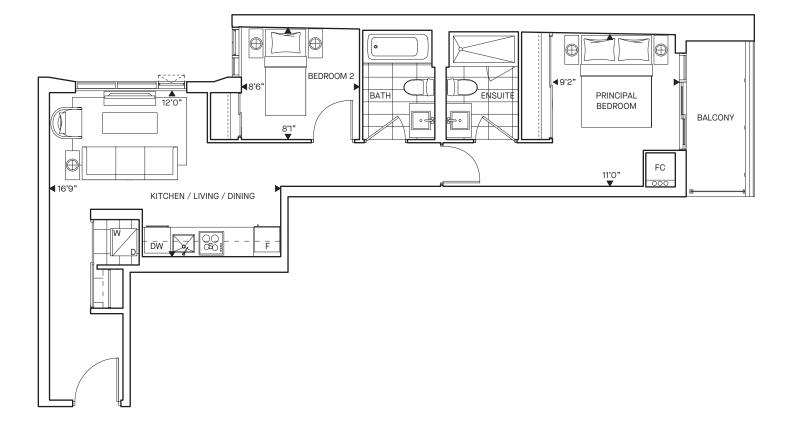




Matelasse

608

| Total SF | 754 |
|----------------|-----|
| Exterior SF | 54 |
| Interior SF | 700 |
| 2 Bed + 2 Bath | |



(



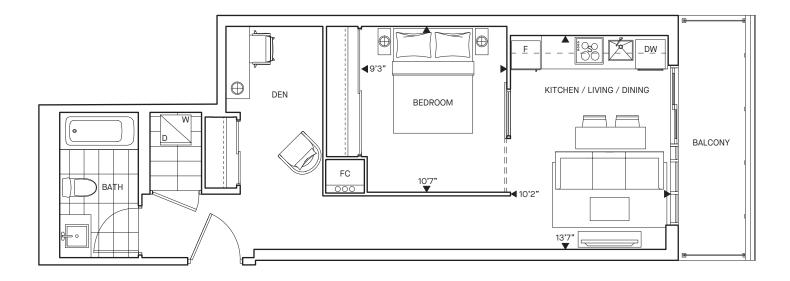


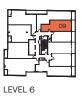




| \frown | \frown | \cap | |
|----------|-------------------|--------------|--|
| \frown | () | U | |
| | $\mathbf{\nabla}$ | \mathbf{J} | |

| Twill | |
|----------------------|-----|
| 1 Bed + Den + 1 Bath | |
| Interior SF | 548 |
| Exterior SF | 73 |
| Total SF | 621 |







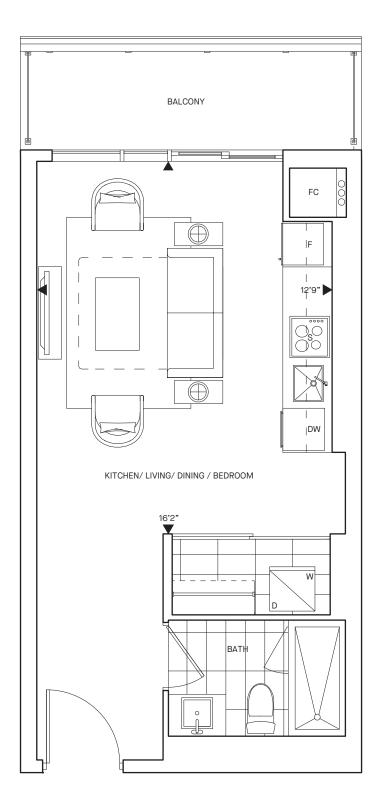
Exterior, windows, colours, grading, landscaping, garage and entrance doors may vary from the renderings. Furniture is displayed for illustration purposes only and does not necessarily reflect the electrical plan for the unit. Units are sold unfurnished. Materials, sizes and specifications are subject to change without notice. Orientation of suite may be reversed and purchaser agrees to accept same. Exterior colours, grading, landscaping, garage and entrance doors may vary from the renderings. All Schedule Ys attached to the legal agreement of purchase and sale supersede artist's renderings. The dimensions shown on this plan are approximate only. Actual useable floor space within the unit may vary from any stated floor areas or dimensions on this plan. For more information on the method used for calculating the floor area of any unit, reference should be made to Builder Bulletin No. 22 published by Tarion. E. & O.E. August 2022.

¶ ∮





| Toile | |
|-----------------|-----|
| Studio + 1 Bath | |
| Interior SF | 381 |
| Exterior SF | 69 |
| Total SF | 450 |





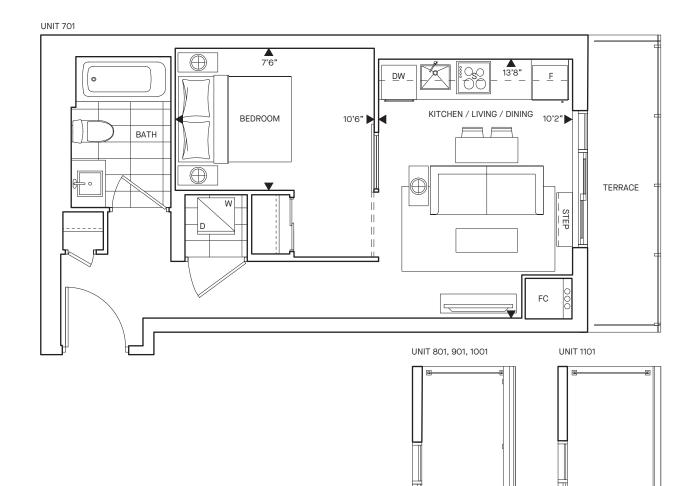






| 701 | 1001 |
|-----|------|
| 801 | 1101 |
| 901 | |
| | |

| Tulle | |
|----------------|-----|
| 1 Bed + 1 Bath | |
| Interior SF | 440 |
| Exterior SF | 74 |
| Total SF | 514 |





^N ⊕

LEVEL 7-11

BALCONY



Exterior, windows, colours, grading, landscaping, garage and entrance doors may vary from the renderings. Furniture is displayed for illustration purposes only and does not necessarily reflect the electrical plan for the unit. Units are sold unfurnished. Materials, sizes and specifications are subject to change without notice. Orientation of suite may be reversed and purchaser agrees to accept same. Exterior colours, grading, landscaping, garage and entrance doors may vary from the renderings. All Schedule Ys attached to the legal agreement of purchase and sale supersede artist's renderings. The dimensions shown on this plan are approximate only. Actual useable floor space within the unit may vary from any stated floor areas or dimensions on this plan. For more information on the method used for calculating the floor area of any unit, reference should be made to Builder Bulletin No. 22 published by Tarion. E. & O.E. August 2022.

BALCONY

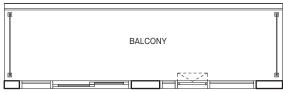




702 1002 $\frac{\text{Organza}}{1 \text{ Bed} + 1 \text{ Be}}$

| $\frac{B}{1 Bed + 1 Bath}$ | |
|----------------------------|-----|
| Interior SF | 430 |
| Exterior SF | 84 |
| Total SF | 514 |

UNIT 1102



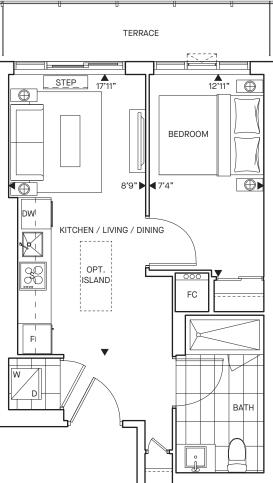
802 1102

902

UNIT 802, 902, 1002



UNIT 702





^N ⊕

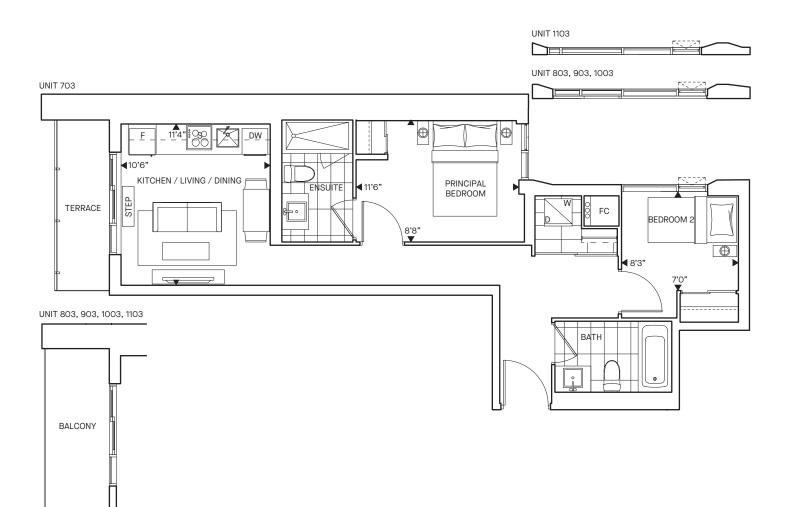






703 1003 803 1103 903

Voile2 Bed + 2 BathInterior SF643Exterior SF60Total SF703











Chiffon

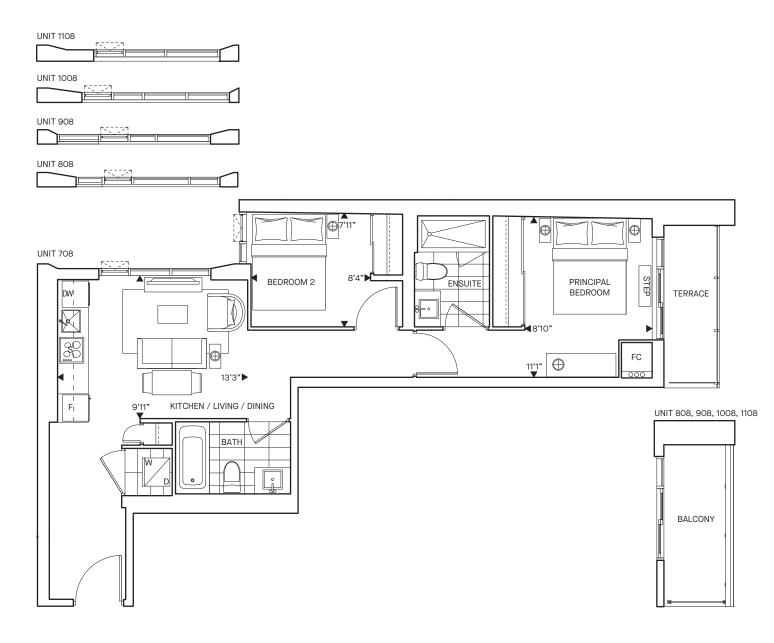
708 1008

1108

808

908

| 2 Bed + 2 Bath | |
|----------------|-----|
| Interior SF | 696 |
| Exterior SF | 54 |
| Total SF | 750 |



™ ()



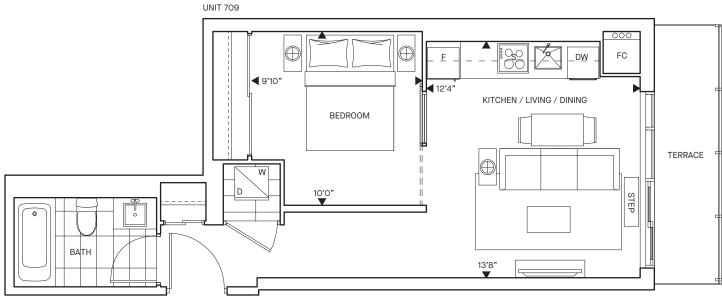


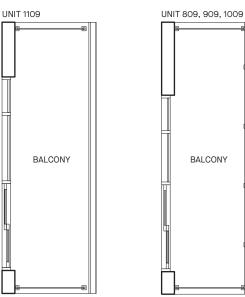




Corduroy

| V | |
|----------------|-----|
| 1 Bed + 1 Bath | |
| Interior SF | 462 |
| Exterior SF | 73 |
| Total SF | 535 |





BALCONY

^N ⊕









710 1010 810 1110 910

Fleece

| 110000 | |
|-----------------|-----|
| Studio + 1 Bath | |
| Interior SF | 332 |
| Exterior SF | 69 |
| Total SF | 401 |

UNIT 1110 BALCONY UNIT 810, 910, 1010 BALCONY UNIT 710 TERRACE ļ _____ 1 STEP KITCHEN / LIVING / 10'2" Fl DINING / BEDROOM 12'10" \oplus DW FC W D BATH 0



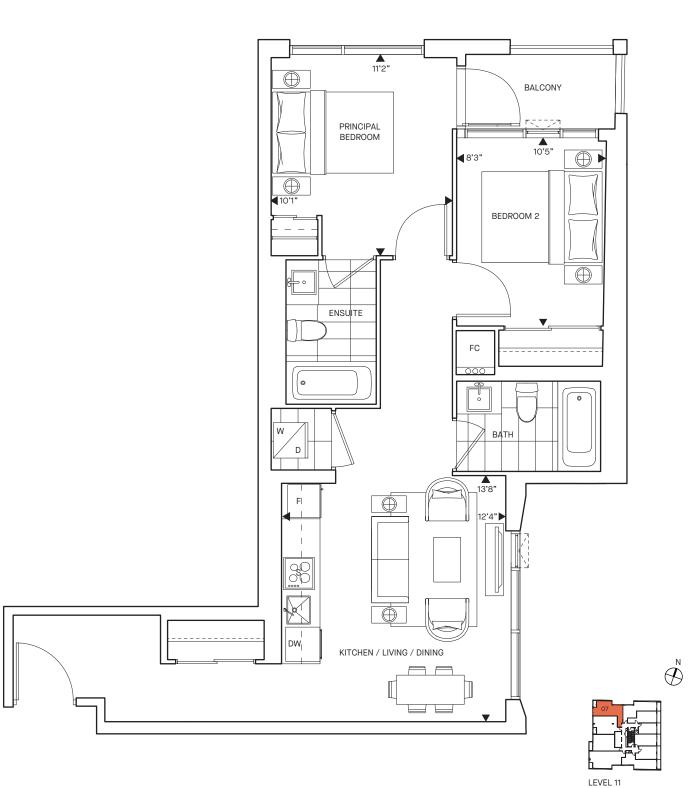
¶ ∮







| Terry | |
|----------------|-----|
| 2 Bed + 2 Bath | |
| Interior SF | 731 |
| Exterior SF | 34 |
| Total SF | 765 |



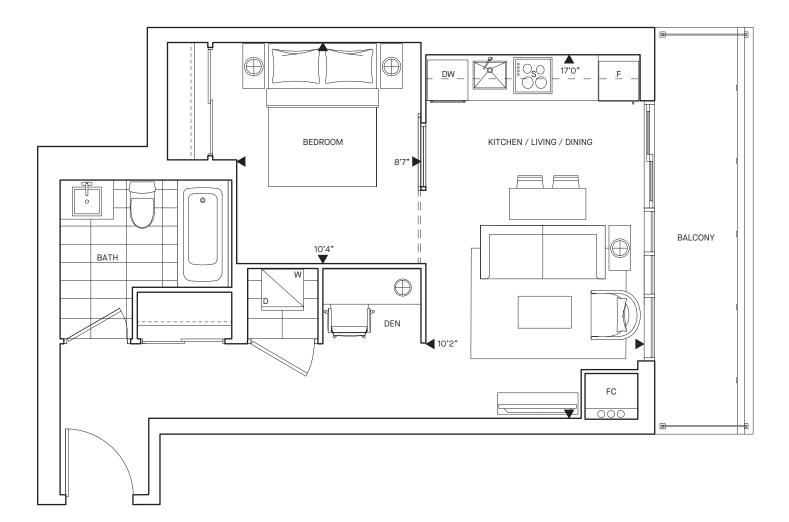






1301 1401 1501

| Lace | |
|----------------------|-----|
| 1 Bed + Den + 1 Bath | |
| Interior SF | 519 |
| Exterior SF | 90 |
| Total SF | 609 |





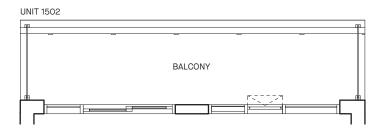






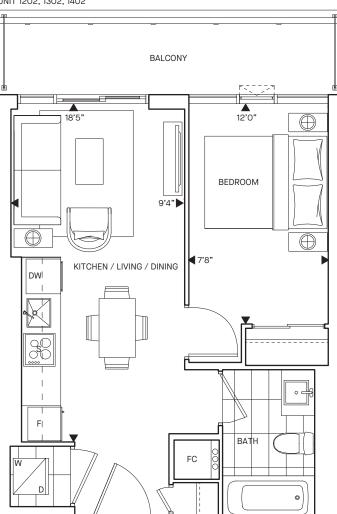
Flamestitch

| 1 Bed + 1 Bath | |
|----------------|-----|
| Interior SF | 419 |
| Exterior SF | 88 |
| Total SF | 507 |



1202

1302 1402 1502









Exterior, windows, colours, grading, landscaping, garage and entrance doors may vary from the renderings. Furniture is displayed for illustration purposes only and does not necessarily reflect the electrical plan for the unit. Units are sold unfurnished. Materials, sizes and specifications are subject to change without notice. Orientation of suite may be reversed and purchaser agrees to accept same. Exterior colours, grading, landscaping, garage and entrance doors may vary from the renderings. All Schedule Ys attached to the legal agreement of purchase and sale supersede artist's renderings. The dimensions shown on this plan are approximate only. Actual useable floor space within the unit may vary from any stated floor areas or dimensions on this plan. For more information on the method used for calculating the floor area of any unit, reference should be made to Builder Bulletin No. 22 published by Tarion. E. & O.E. August 2022.

UNIT 1202, 1302, 1402





 Cashmere

 1203
 2 Bed + 2 Bath

 1303
 Interior SF

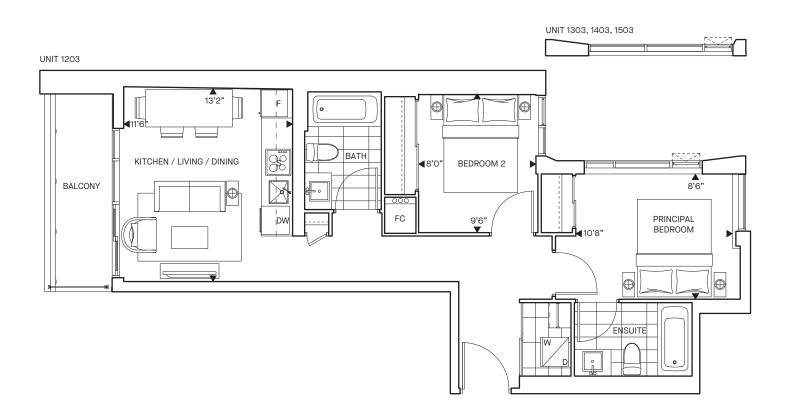
 1403
 Exterior SF

 1503
 Total SF

687

66

753





ADI



UNIT 1404, 1504



Bouclé

1204

1304 1404 1504

| Doucie | |
|----------------|-----|
| 1 Bed + 1 Bath | |
| Interior SF | 469 |
| Exterior SF | 30 |
| Total SF | 499 |

UNIT 1304 T UNIT 1204 W \oplus \oplus UNIT 1304, 1404, 1504 10'2 STEP TERRACE BALCONY KITCHEN / LIVING / DINING **P**TE -8'8" FC F 16'9" DW BATH ₽° **11'4** BEDROOM

0





Exterior, windows, colours, grading, landscaping, garage and entrance doors may vary from the renderings. Furniture is displayed for illustration purposes only and does not necessarily reflect the electrical plan for the unit. Units are sold unfurnished. Materials, sizes and specifications are subject to change without notice. Orientation of suite may be reversed and purchaser agrees to accept same. Exterior colours, grading, landscaping, garage and entrance doors may vary from the renderings. All Schedule Ys attached to the legal agreement of purchase and sale supersede artist's renderings. The dimensions shown on this plan are approximate only. Actual useable floor space within the unit may vary from any stated floor areas or dimensions on this plan. For more information on the method used for calculating the floor area of any unit, reference should be made to Builder Bulletin No. 22 published by Tarion. E. & O.E. August 2022.

 \oplus

 \oplus





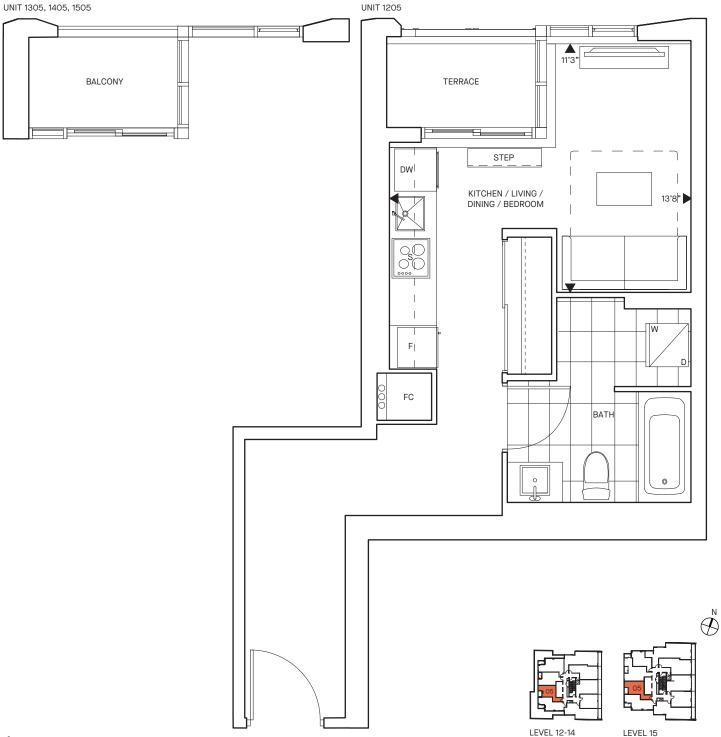
 Zardozi

 1205
 Studio + 1 Bath

 1305
 Interior SF
 391

 1405
 Exterior SF
 28

 1505
 Total SF
 419





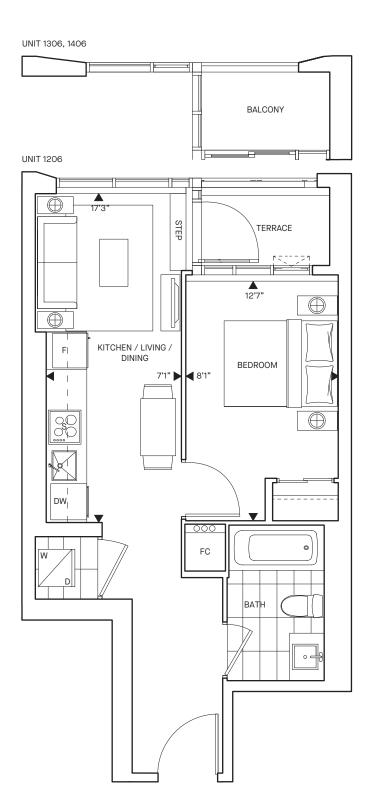






Kantha

| ixummu | |
|----------------|-----|
| 1 Bed + 1 Bath | |
| Interior SF | 427 |
| Exterior SF | 28 |
| Total SF | 455 |





LEVEL 12-14

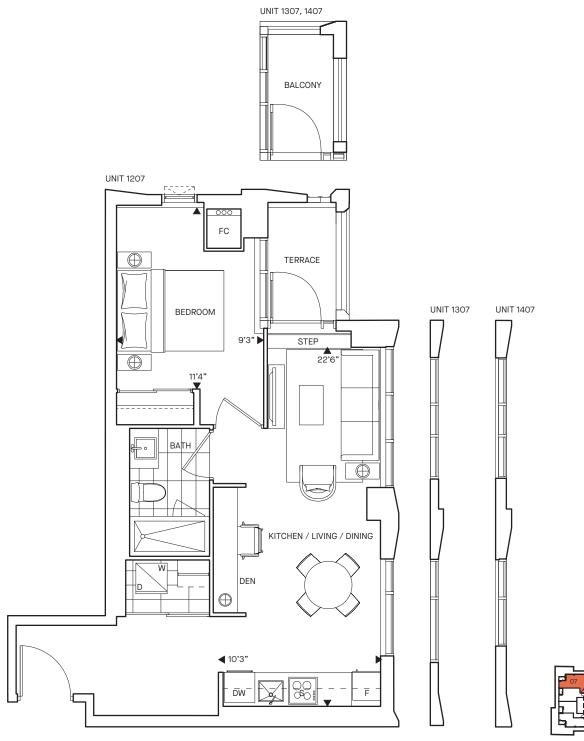








| Appliqué | |
|----------------------|-----|
| 1 Bed + Den + 1 Bath | |
| Interior SF | 567 |
| Exterior SF | 31 |
| Total SF | 598 |



LEVEL 12-14

^N ⊕



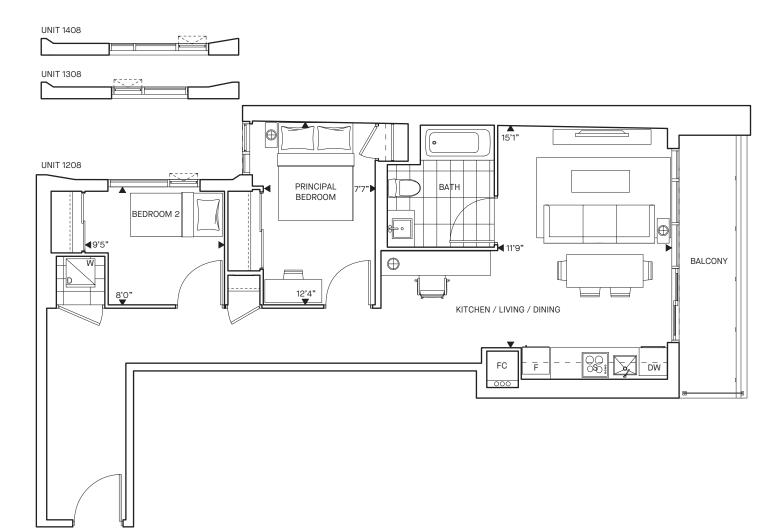




1208 1308 1408

Flannel

| 2 Bed + 1 Bath | |
|----------------|-----|
| Interior SF | 795 |
| Exterior SF | 86 |
| Total SF | 881 |



¶ ∮



ADI





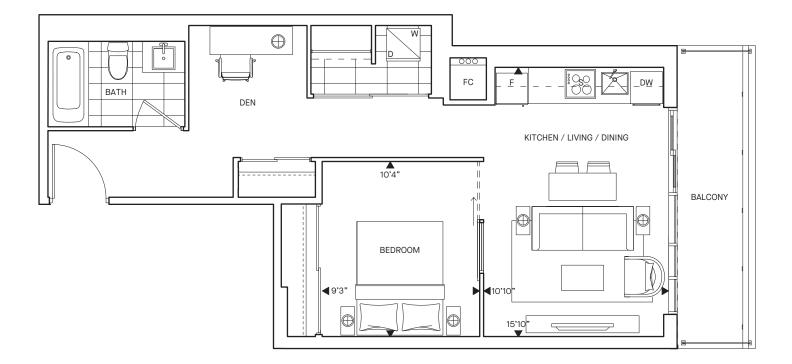
 Crepe

 1209
 1 Bed + Den + 1 Bath

 1309
 Interior SF
 567

 1409
 Exterior SF
 84

 1508
 Total SF
 651



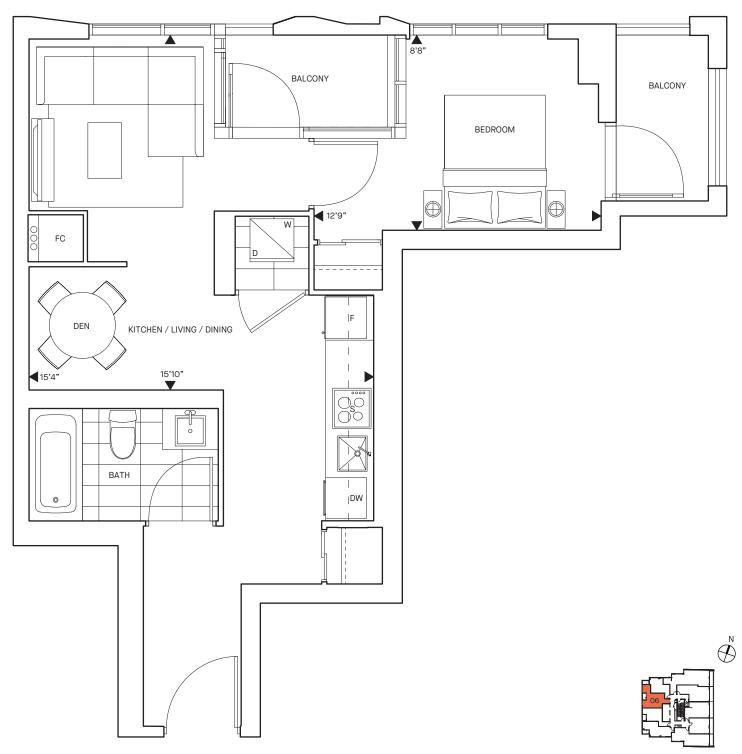








| Merino | |
|----------------------|-----|
| 1 Bed + Den + 1 Bath | |
| Interior SF | 515 |
| Exterior SF | 62 |
| Total SF | 577 |







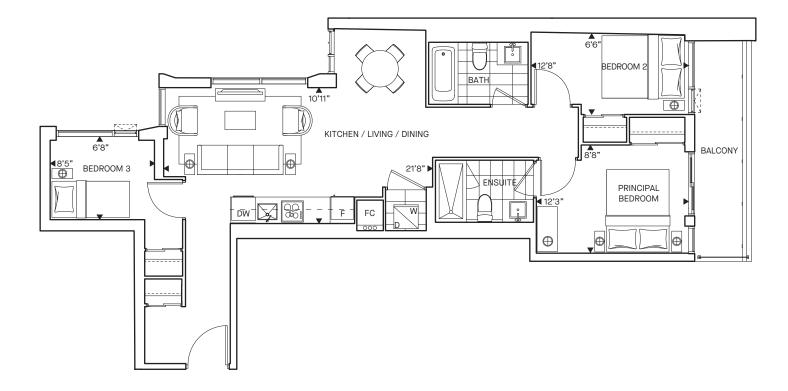




1507

| <u> </u> | | |
|----------|--------------|-----|
| 3 E | Bed + 2 Bath | |
| Inte | erior SF | 884 |
| Ext | erior SF | 86 |
| Tot | al SF | 970 |
| | | |

Chenille





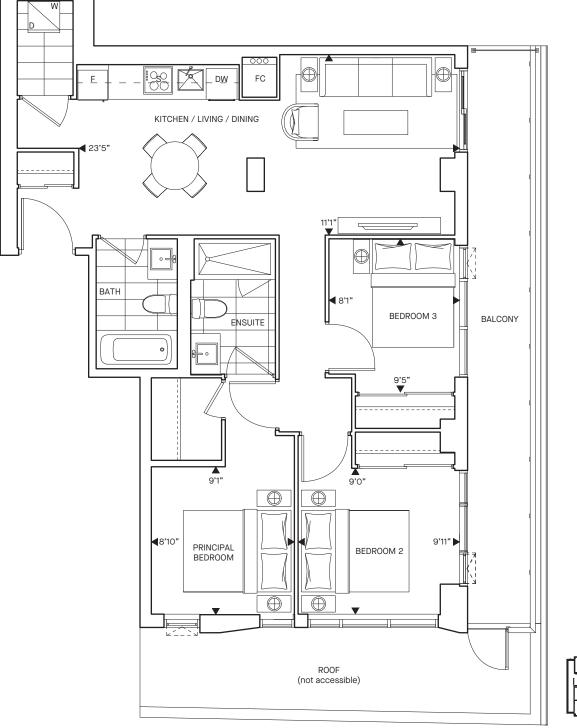






1601

| Velour | |
|----------------|-------|
| 3 Bed + 2 Bath | |
| Interior SF | 872 |
| Exterior SF | 177 |
| Total SF | 1,049 |







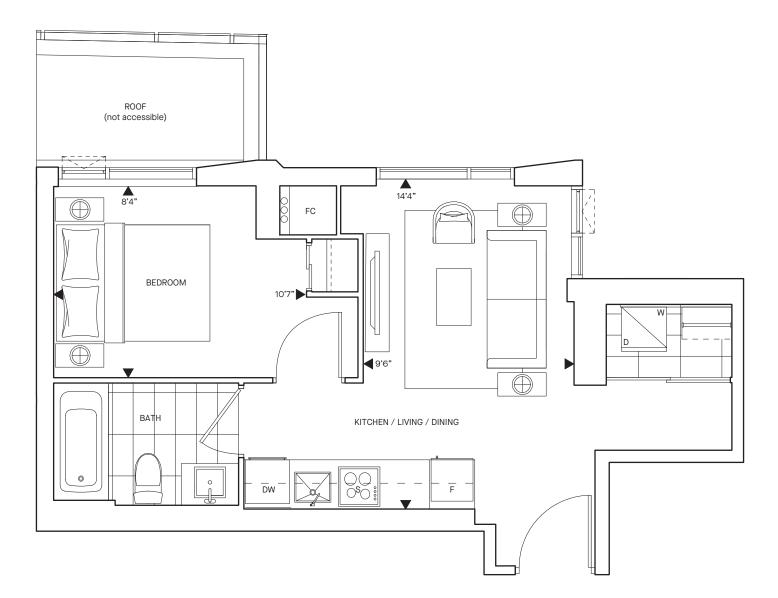




Tweed

1602

| IWCCU | |
|----------------|-----|
| 1 Bed + 1 Bath | |
| Interior SF | 442 |
| Total SF | 442 |
| | |





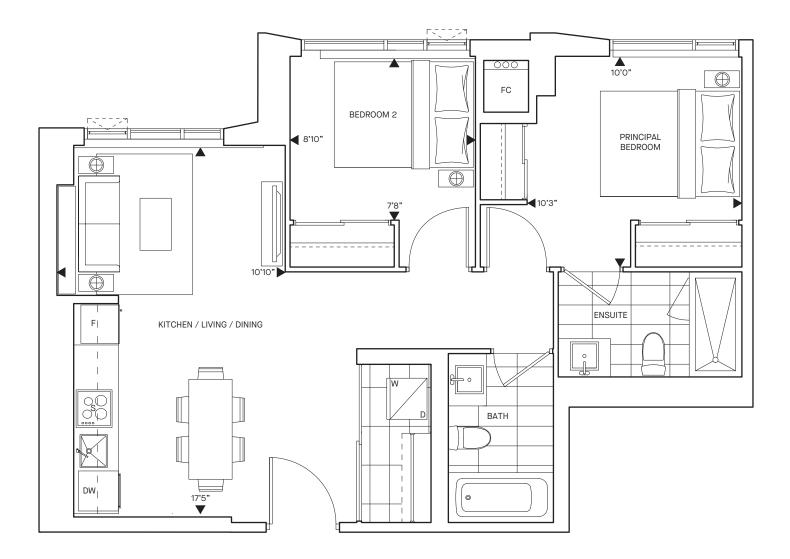






1603

| Spiral | |
|----------------|-----|
| 2 Bed + 2 Bath | |
| Interior SF | 697 |
| Total SF | 697 |





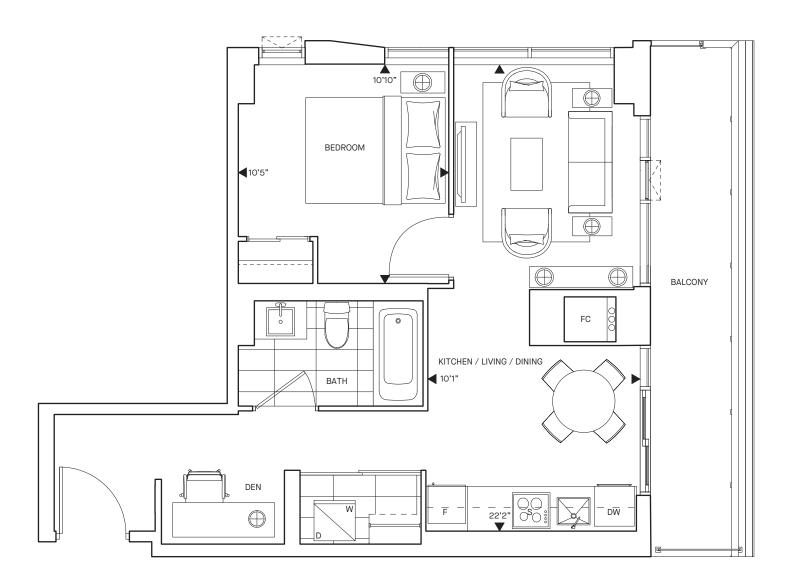






1604

| Wave | |
|----------------------|-----|
| 1 Bed + Den + 1 Bath | |
| Interior SF | 537 |
| Exterior SF | 119 |
| Total SF | 656 |











Wale

1605

| walt | |
|-----------------|-----|
| Studio + 1 Bath | |
| Interior SF | 401 |
| Exterior SF | 83 |
| Total SF | 484 |

