GREAT GULF WHITBY MEADOWS


Towns

Pine

THREE BEDROOM WT-3

Elevation A - 1,820 sq. ft. Elevation C - 1,820 sq. ft. Elevation D - 1,875 sq. ft. (end)







回 GREAT GULF

Pine

THREE BEDROOM

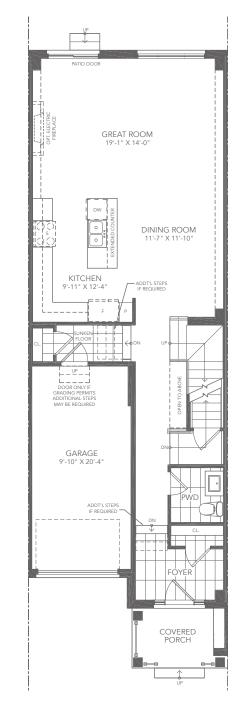
Elevation A - 1,820 sq. ft.

WT-3

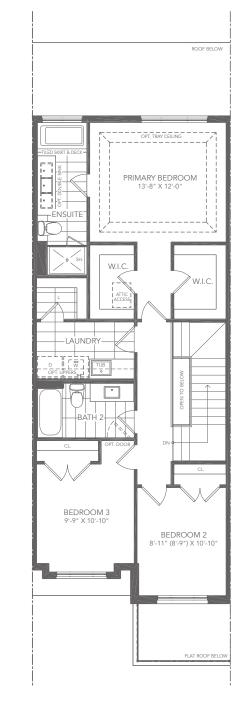
Towns

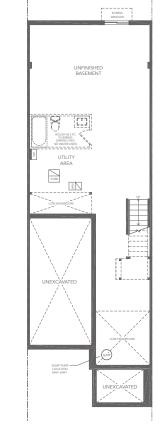
All dimensions and floor plans are approximate. Sizes and specifications are subject to change without notice. Actual useable space may vary from the stated floor area.

*All illustrations are artist's concept. Landscaping hardscaping and exterior lighting are not included in the purchase price. Some items shown may be upgrades. E. & O.E. June 2023.



Ground Floor - Elevation A





Basement - Elevation A

Second Floor - Elevation A



Pine

THREE BEDROOM

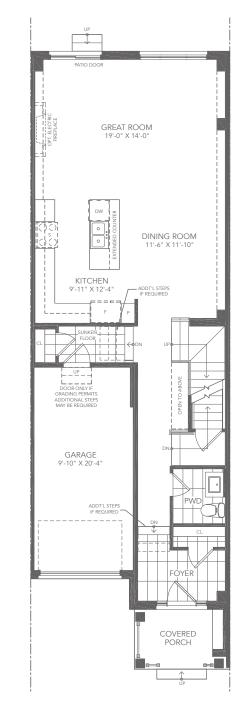
Elevation C - 1,820 sq. ft

WT-3

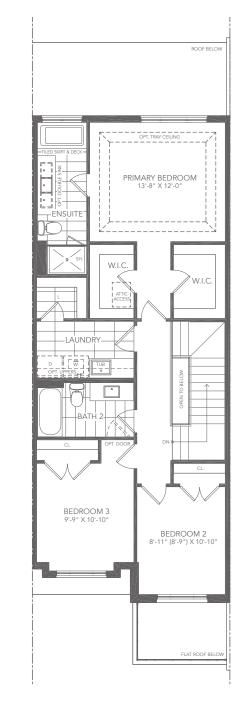
Towns

All dimensions and floor plans are approximate. Sizes and specifications are subject to change without notice. Actual useable space may vary from the stated floor area.

*All illustrations are artist's concept. Landscaping hardscaping and exterior lighting are not included in the purchase price. Some items shown may be upgrades. E. & O.E. June 2023.



Ground Floor - Elevation C



Second Floor - Elevation C

EGRESS UNFINISHED BASEMENT UTILITY AREA FURN NUH NUH B UNEXCAVATED SUMP PUMP -LOCATION MAY VARY

Basement - Elevation A



Pine THREE BEDROOM

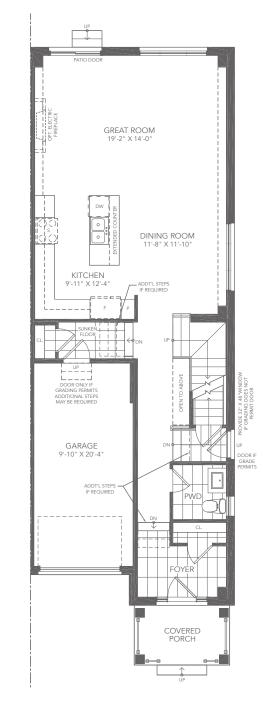
Elevation D - 1,875 sq. ft. (end)

WT-3

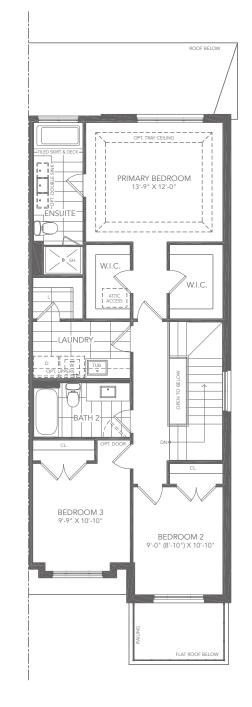
Towns

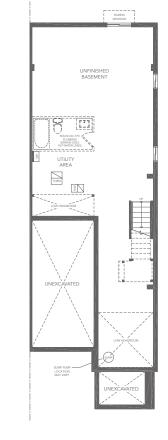
All dimensions and floor plans are approximate. Sizes and specifications are subject to change without notice. Actual useable space may vary from the stated floor area.

*All illustrations are artist's concept. Landscaping hardscaping and exterior lighting are not included in the purchase price. Some items shown may be upgrades. E. & O.E. June 2023.



Ground Floor - Elevation D





Basement - Elevation D

Second Floor - Elevation D

